## **COVID-19 in South Carolina** As of 11:59 PM on 8/22/2021



Cases

699,197

## Select Date Range & County to Filter Page Values

All values

COUNTY

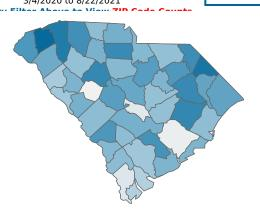
**Past 2 weeks Confirmed** 

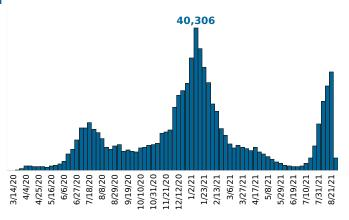
41018

Rate of COVID-19 Cases per 10,000 population, by County County Displayed: **South Carolina** | Dates Displayed: 3/4/2020 to 8/22/2021

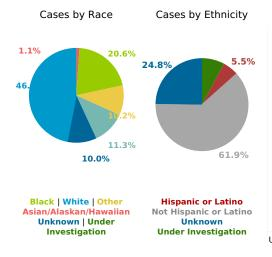
Find your ZIP ΔII

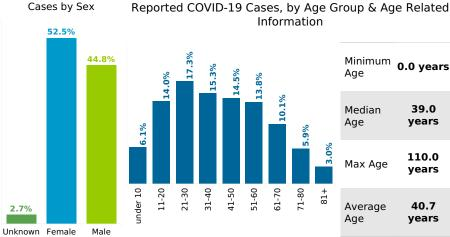
Reported COVID-19 Cases, by Week of Report County Displayed: **South Carolina** | Dates Displayed: 3/4/2020 to 8/22/2021





County Displayed: **South Carolina** | Dates Displayed:3/4/2020 to 8/22/2021 Note: Data is suppressed for fewer than 5 cases





ווע		
81+ 3.0%	Minimum Age	0.0 years
	Median Age	39.0 years
	Max Age	110.0 years
	Average Age	40.7 years